FAUX LIKE A PRO™
featured product

FIZZY PIGMENTS™

"Easy to use pigments that fizz!"

Adobe Orange

Desert Rose

Burnt Clay

Moss Green

Charcoal

Tobacco

EXCLUSIVELY FROM FAUX LIKE A PRO! Fizzy Pigments are the only dust-free pigments available in tablet form. Create natural texture with incredible depth with a simple wash of color. Try them over Faux Like a Pro's Plasters, stencils, crackle products and most Venetian plasters. Choose from our collection of six colors or combine tablets to produce your own custom shades. Perfect for creating Frescos, faux leather and stone blocking.

HOW DO FIZZY PIGMENTS WORK? Simply dissolve one tablet into eight ounces of warm water. Dip a cellulose sponge into Fizzy Pigment mixture and squeeze out excess water. Gently rub pigment over the surface using small circular motions. Dispersing the pigment exposes texture remaining from the roller or spatula. The more you rub, the more pigment you remove. Additional tablets may be added for darker shades. Each tube contains ten tablets and washes approximately 100 sq. ft. Enjoy!

Easy To Use: Simply rub pigment over our Washed Plaster™

STEP ONE: Roll on two coats of Washed Plaster and let dry for one hour.

STEP TWO: To create a soft Fresco finish, gently rub Fizzy Pigment over the surface with a cellulose sponge using circular motions.

STEP THREE: To create beautiful stenciled patterns, gently rub Fizzy pigment over the stencil. Leave lighter and darker areas to give depth.

STEP FOUR: Seal with Dead-Flat Varnish. This can be applied with a cellulose sponge or a smooth roller.

*Concepts shown can be applied over Faux Like A Pro's Polished, Washed, and Weathered Plasters.
For more design ideas, go to Fauxlikeapro.com/fizzy

Faux Like A Pro 119 Braintree Street Allston, MA 02134 617.254.8898 Fauxlikeapro.com

FAUX LIKE A PRO™

A Few Samples to Get You Started


Adobe Orange over Desert Sand


Adobe Orange over Slate


Adobe Orange over Weathered

Adobe Orange over Tuscan Gold


Burnt Clay over Ivory

Burnt Clay over Terra Cotta

Burnt Clay over Weathered


Burnt Clay over Olive Green

Charcoal over Ivory

Charcoal over Olive Green


Charcoal over Weathered

Charcoal over Slate


Desert Rose over Ivory

Desert Rose over Slate

Desert Rose over Weathered


Desert Rose over Tuscan Gold

Moss Green over Desert Sand


Moss Green over Olive Green


Moss Green over Weathered


Tobacco over Slate

Tobacco over Ivory


Tobacco over Terra Cotta


Tobacco over Weathered

Tobacco over Tuscan Gold

*Concepts shown are applied over Faux Like A Pro's Polished and Weathered Plasters. For more design ideas, go to Fauxlikeapro.com/fizzy

Faux Like A Pro 119 Braintree Street Allston, MA 02134 617.254.8898 Fauxlikeapro.com